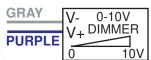
DAMAR[®] LIGHTING | Www.damarww.com (800) 238-9080 (877) 608-0597



Installation Instructions For LED Panels

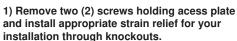
Wiring for LED Panel








Remove cover to access dimmer wiring panel.





2) With power off at the breaker, feed power leads through strain relief and cover plate and secure.

Connect power leads to driver according to wiring diagram.



3) Reinstall cover plate on the driver housing and secure in place with two (2) screws. Secure the product to ceiling T-bars and attach to the ceiling with aircraft cable or wires capable of supporting 100 lbs. for hanging mount.